International Journal of Engineering Research-Online A Peer Reviewed International Journal Articles available online http://www.ijoer.in

Vol.2., Issue.6, 2014

RESEARCH ARTICLE



ISSN: 2321-7758

DDOS ATTACK DETECTION METHOD USING MULTIVARIATE CORRELATION ANALYSIS

BUKYA RAMBABU¹, K.V.RAGHAVENDER²

¹M.Tech Student, ²Assoc.Professor MALLA REDDY ENGINEERING COLLEGE

Article Received: 21/10/2014

Article Revised on: 27/10/2014

Article Accepted on:30/10/2014

ABSTRACT

Interconnected systems, such as net of an insect computers, knowledge-base servers, and cloud computing computers and so on, are now under threads from network attackers. As one of most common and warlike way, Denial-of-Service (DoS) attacks cause serious force of meeting blow on these computing systems. In this paper, we present a DoS attack discovery system that uses Multivariate correlation analysis (MCA) for accurate network business trade being representative by getting from the geometrical correlations between network business trade points. Our MCAbased DoS attack discovery system employs the principle of anomaly-based discovery in attack being seen. This makes our solution able of sensing certain and unknown DoS attacks effectively by learning the designs of within the law network business trade only. In addition, a triangle-area-based way of doing is made an offer to give greater value to and to rate of motion up the process of MCA. The good effect of our made an offer discovery system is valued using KDD Cup knowledge, and the effects of both non-normalized data and normalized data on the doing a play of the made an offer discovery system are was looking at the results make clear to that our system outdoes two other previously undergone growth state-of-the-art moves near in terms of discovery accuracy

Keywords—Denial-of-Service attack, network traffic characterization, multivariate correlations, triangle area

©KY Publications

INTRODUCTION

DENIAL-OF-SERVICE (DoS) attacks are one letters used for printing of warlike and menacing intrusive behavior to connected computers. DoS attacks hardly, cruelly, seriously give lower, less important position to the able to use of one attacked person, which can be a man giving food, room and so on, a router, or a complete network. They make overgreat use of getting much out computation tasks to the one attacked person by undertaking its system feebleness or flooding it with very great amount of useless small parcels. The one attacked person can be forced out of public organization from a few minutes to even several days. This causes serious damages to the services running on the one attacked person as an outcome of that, effective discovery of DoS attacks is essential to the system of care for trade of connected help. Work on DoS attack discovery mainly gives one's mind to an idea on the development of network-based discovery mechanisms, discovery systems based on these mechanisms computer viewing output business trade giving on over the kept safe (out of danger) networks. These mechanisms give the kept safe (out of danger) connected computers from looking at attacks and make certain that the computers can give up themselves to give quality services with minimum loss (waste) of time in move, in addition, network-based discovery systems are loosely joined with operating systems running on the man giving food, room and so on machines which they are safekeeping. As an outcome, the forms of network based discovery systems are less complex than that of host-based discovery systems.

Generally, network-based discovery systems can be put in order into two main groups, namely misuse based discovery systems and anomaly-based discovery systems. Misuse-based discovery systems discover attacks by looking at network activities and looking for matches with the having existence attack sign-marks. In though weighted by of having high discovery rates to certain attacks and low false positive rates, misuse-based discovery systems are easily got out of by any new attacks and even things changed of the having existence attacks, in addition, it is a complex and work getting much out work to keep sign-mark knowledge-base changed knowledge because sign-mark stage is a done with the hands process and heavily gets into network safety expertise.

Research community, as an outcome of that, started to have a look for a way to get done novelty-tolerant discovery systems and undergone growth a more increased idea, namely anomaly based discovery, being in debt to the principle of discovery, which computer looking-glass and flags any network activities presenting important amount gone away from straight from within the law business trade face seen from the side as having feeling that something is wrong ends, anomaly-based discovery techniques make clear to more making statement of undertaking in sensing zero-day thing being force into that great act earlier unknown system feeblenesses . In addition, it is not limited by the espertise in network safety, needing payment to the fact that the face seen from the side of within the law behaviors are undergone growth based on expert ways of art and so on, such as data mining, machine learning, and statistical analysis, however, these made an offer systems commonly have pain from high false positive rates because the correlations between features/attributes are intrinsically did not take care of or the techniques do not manage to fully use persons wrongly these correlations.

Nearby studies have put at point at which rays come together on point correlation analysis. Yu et Al. made an offer an Algorithm to Dis- criminate DDoS attacks from come suddenly to light crowds by getting at details the move liquid-like correlation coefficient among having feeling that something is wrong moves. A covariance matrix based move near was designed in to mine the multivariate correlation for in a chain of events samples. Although the move near gets better discovery accuracy, it is open to attack to attacks that linearly change all looked at points. In addition, this move near can only ticket giving name (joined to clothing) a complete group of observed samples as within the law or attack business trade but not the individuals in the group. To amount with the above questions, a move near based on triangle area was presented in to produce better discriminative points. However, this move near has dependency on before knowledge of bad behaviors. More lately, Jamdagni et Al. undergone growth a polished geometrical structure based analysis way of doing, where Mahalanobis distance was used to get out the correlations between the selected small parcel onboard instruments points. This move near also successfully keeps out of the above questions, but it works with network small parcel onboard instruments. In, yellow-brown et Al. made an offer a more not simple non-payloadbased DoS discovery move near using Multivariate correlation analysis (MCA). Supporters this coming out of idea, we present a new MCA-based discovery system to keep safe (out of danger) connected services against DoS attacks in this paper, which is made upon our earlier work in. In addition to the work given view in, we present the supporters contributions in this paper. First, we undergo growth a complete framework for our made an offer DoS attack discovery. Second, we make an offer an Algorithm for normal outline stage and an Algorithm for attack discovery. Third, we go on (forward) a detailed and complete mathematical analysis of the made an offer system and research further on time price. As resources of connected systems (such as net of an insect computers, knowledge-base servers, cloud Computing computers and so on.) are gave position of in support givers Local area networks that are commonly made using the same or alike network close relation base structure and are with a tendency to do as requested with the close relation network design to be copied, our made an offer discovery system can make ready effective system of care for trade to all of these systems by giving thought to as their commonality.

The DoS attack discovery system presented in this paper employs the principles of MCA and seeming error based discovery. They get ready our discovery system with powers of accurate giving quality of for business trade behaviors and discovery of within one's knowledge and unknown attacks separately. A triangle area way of doing is undergone growth to give greater value to and to rate of motion up the process of MCA A statistical normalization way of doing is used to put out waste (from body) the tendency in a certain direction from the cold wet (weather) data. Our put forward DoS discovery system is valued using KDD Cup knowledge and outdoes the state of the art systems made clear in and

2 SYSTEM ARCHITECTURE

The overview of our made an offer DoS attack discovery system buildings and structure design is given in this part where the system framework and the sample by sample discovery apparatus are had a discussion about.

2.1 Framework

The complete work discovery process is chiefly of three major steps as given view in Fig 1. The sample by sample discovery apparatus is mixed in trouble in the complete work discovery phase i.e., steps 1, 2 and 3.

In Step basic features are produced from ingress network business trade to the inside network where kept safe (out of danger) computers live in and are used to form business trade records for a well formed time space (times) between looking at and getting at details at the place where one is going network get changed to other form the overhead of sensing bad activities by getting, coming together at one point only on the point inbound business trade. This also enables our sensing device to make ready system of care for trade which is the best go into for the marked inside network because within the law business trade face seen from the side used by the sensing devices are undergone growth for a smaller number of network services. The detailed process can be discovered in step 2 is multivariate connection analysis in which the triangle area map stage part of a greater unit is sent in name for to get out the connections between two separate features within each business trade record coming from the first step or the business trade record normalized by the point normalization part of a greater unit in this step 2. The event of network thing being force into cause changes to these connections so that the changes can be used as marks to make out the intrusive activities all the got from connections namely triangle areas stored in triangle area maps TAMs are then used to put in place of the first form basic features or the normalized features to represent the business trade records. This provides higher discriminative information to point being different between within the law and not within the law business trade records.

In Step 3 the seeming error based discovery apparatus is took up in decision making it helps the discovery of any DoS attacks without having need of any attack on the point knowledge in addition the giving birth getting much out attack analysis and the frequent bring to the current state of the attack sign-mark knowledge-base in the example of misuse based discovery are kept out of meanwhile the apparatus gives greater value to the strength of the made an offer sensing devices and makes them harder to be got out of because attackers need to produce attacks that match the normal business trade face seen from the side made by a special discovery algorithm. This however is a work getting much out work and has need of espertise in the marked discovery algorithm specifically two sides (of a question) i.e., the training phase and the test

International Journal of Engineering Research-Online A Peer Reviewed International Journal Articles available online http://www.ijoer.in

phase are complex in decision marking. The Normal outline stage part of a greater unit is operated in the training phase to produce face seen from the side for different types of within the law business trade records and the produced normal face seen from the side are stored in a knowledge-base. The tested outline stage part of a greater unit is used in the test phase to make face seen from the side for person observed business trade records. Then the tested face seen from the side are handed over to the attack discovery part of a greater unit which makes a comparison the person tested face seen from the side with the separate stored normal face seen from the side a threshold based classifier is used in the attack discovery part of a greater unit to see what is different DoS attacks from within the law business trade

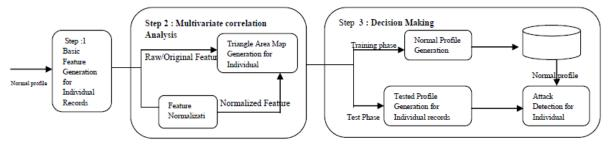


Fig. 1. Framework of the proposed denial-of-service attack detection system

3 EVALUATION OF THE MCA-BASED DOS ATTACK DETECTION SYSTEM

The put value of our made an offer DoS attack discovery system is guided using KDD Cup knowledge despite the knowledge is made an opinion for redundant records that put a stop to algorithms from learning not frequent damaging records it is the only publicly ready (to be used) made ticket giving name point of comparison knowledge and it has been widely used in the lands ruled over of go into discovery research testing our move near on KDD Cup knowledge gives for common purpose a making come round put value and makes the comparisons with other state of the art techniques marked by right in addition our discovery system innately withstands the not force of meeting blow introduced by the knowledge because its face seen from the side are made only based on within the law network business trade, thus our system is not acted-on by the redundant records.

During the put value the part of a hundred made ticket giving name data of KDD Cup knowledge is used where three types of within the law business trade TCP, UDP and ICMP business trade and different types of DoS attacks Teardrop Smurf pod Neptune Land and back attacks are ready (to be used). All of these records are first made clean and then are further grouped into seven clusters according to their tickets giving name (joined to clothing).

The overall put value process is detailed as takes as guide, example, rule. First, the made an offer triangle-area-based MCA move near is value put on for its power to do of network business trade giving quality of second, a fold cross-validation is guided to value the discovery operation of the put forward MCA-based discovery system, and the complete made clean knowledge for computers a division of is used in this work. In the training phase, we use only the normal records. Normal face seen from the side is made with respect to the different types of right business trade using the algorithm presented in Fig 2. The being like (in some way) boards forming floor of doorway are storing of purpose according to given the parameter changing from $X_{TAM \ lower}^{Normal,i}$ with g elements

1: TAM
$$_{lower}^{normal} \leftarrow \frac{1}{g} \sum_{i=1}^{g} TAM_{lower}^{normal,i}$$

2: Generate covariance matrix Cov for $X_{TAM \ lower}^{Normal, i}$ using (12) 3: for i=1 to g do 4: $M \ D^{normal, i} \ M \ D(TAM_{lower}^{normal, i}, TAM_{\ lower}^{normal}$ {Mahalanobis distance between } $TAM_{\ lower}^{normal}$

$$6:\mu \leftarrow \frac{1}{g} \sum_{i=1}^{g} M D^{normal,i}$$

$$7: \sigma \leftarrow \sqrt{\frac{1}{g-1} \sum_{i=1}^{g} (MD^{normal,i} - \mu)^2}$$

8: Pro \leftarrow (N (μ , σ^2), TAM ^{normal}_{lower}, Cov)

9: return PRO

Fig 2. Algorithm for normal profile generation based on triangle-area-based MCA.

to with an increase value of 0.5. During the test phase, both the normal records and the attack records are taken into account. As given in Fig. 3, the observed examples are was looking at against the separate normal face seen from the side which are made based on the within the law business trade records taken using the same letters used for printing of transport level approved design. third, four metrics, namely true not Rate (TNR), discovery Rate (DR), False positive Rate (FPR) and having no error (i.e. the size of the overall examples which are put in order rightly), are used to value the put forward MCA-based discovery system. To be a good going up for position, our made an offer discovery system is needed to get done a high discovery having no error.

Require: Observed traffic record $x^{observed}$, normal profile Pro:N(μ , σ^2), *TAM* ^{normal}_{lower}, *Cov*) and parameter α

1: Generate TAM ^{observed} for the observed traffic record $x^{observed}$

2: MD ^{observed}←

M D (*TAM^{observed}*, *TAM* ^{normal} lower)

3: if $(\mu - \sigma^* \alpha) \leq M D^{observed} \leq (\mu + \sigma^* \alpha)$ then

- 4: return Normal
- 5: else

6: return Attack

7: end if

4 RESULTS AND ANALYSIS ON ORIGINAL DATA

4.1.1 Network Traffic Characterization Using Trianglearea-based Multivariate Correlation Analysis In the put value, the TAMs of the different types of persons moving in the street records are produced using unbroken stretch points. The images for the TAMs of Normal TCP record, back attack record; Land attack record and Neptune attack record are presented in Fig. 4. More results can be discovered in addition at of book in the supplemental text record to this paper. The images put examples on view that Tam is a like in size matrix, whose upper triangle and lower triangle are the same. The brightness of a part in an image represents its value in the being like (in some way) Tam. The greater the value is, the brighter the part is. The images in Fig. 4 also put examples on view that our made an offer MCA move near does the thinking beforehand of producing features for accurate network business trade giving quality of.


4.1.2 10-fold Cross-validation

To value the operation of our discovery system in company with the change of the edge, the mean TNRs for within the law business trade and the mean DRs for the person types of DoS attacks are made clear in Table 1. From end to end the put value, our made an offer discovery system gets done encouraging doing a play in most of the cases except Land attack. The rate of right order of the normal records goes higher from 98.74% to 99.47% in company with the increase of the edge. Meanwhile, the Smurf and pod attack records are completely sensed without being acted-on by the change of the edge. In addition, the system gets done nearly 100% DRs for the Back attacks in almost all examples, however, the discovery system have pain, troubles serious process of becoming worse in the cases of the Teardrop and Neptune attacks when the board forming floor of doorway is greater than 1.5. The DRs for these two attacks drop sharply to 48.45% and 52.96% separately while the board forming floor of doorway is group to 3.


To have a better overview of the doing a play of our MCA-based discovery system, the overall FPR and DR are marked in Table 2. The overall FPR and DR are worked out over all business trade records without thought or attention the types of attacks. When the board forming floor of doorway grows from 1 to 3, the FPR drops quickly from 1.26% to 0.53%, rightly, the DR also drops from 95.11% to 86.98% while the edge gets up. It shows clearly in the table that a larger number of within the law business trade records are covered by a greater edge, and more DoS attack records are wrongly taken as within the law business trade in the period.

CONCLUSION AND FUTURE WORK


This paper has presented a MCA-based DoS attack discovery system which is powered by the triangle-area based MCA expert way of art and so on and the anomaly-based discovery expert way of art and so on. The former way of doing copies from the geometrical connections put out of the way in one only twos of two separate features within each network business trade record, and offers more accurate being representative for network business trade behaviors. The latter way of doing helps our system to be able to see what is different both within one's knowledge and unknown DoS attacks from within the law network business trade. put value has been guided using KDD Cup knowledge to make certain of the good effect and doing a play of the made an offer DoS attack discovery system. The effect of first form (non-normalized) and normalized facts has been studied in the paper. The results have let be seen that when working with non-normalized facts, our discovery system gets done greatest point 95.20% discovery having no error although it does not work well in making out Land, Neptune and Teardrop attack records. The hard question, however, can be got answer to by putting to use statistical normalization way of doing to put out waste (from body) the tendency in a certain direction from the facts. The results of valueing with the normalized facts have made clear a more encouraging discovery having no error of 99.95% and nearly 100.00% DRs for the different DoS attacks. In addition to, the comparison outcome has made certain that our discovery system outdoes two state-of-the-art moves near in terms of discovery having no error. In addition, the computational being complex and the time price of the made an offer discovery system have been got broken up (into simpler parts). The made an offer system gets done equal or better operation in comparison with the two state-of-the-art moves near. To be part of the future work, we will further test our DoS attack discovery system using true earth facts and use more not simple order techniques to further make less troubling the false positive rate.



(a) Normal TCP record



(b) Back attack record





(c) Land attack record (d) Ne

(d) Neptune attack record

Fig. 4. Images of TAMs of Normal TCP traffic, Back, Land and Neptune attacks generated using original data

TABLE 1: Average Detection Performance of the Proposed System on Original Data against Different

Thresholds								
Type of Records	Threshold							
	1σ	1.5 σ	2 σ	2.5 σ	3σ			
Normal	98.74%%	99.03%	99.23%	99.35%	99.47%			
Teardrop	71.50%	63.92	57.93	52.81	48.45			
Smurf	100.00%	100.00	100.00	100.00	100.00			
Pod	100.00%	100.00%	100.00%	100.00%	100.00%			
Neptune	82.44%	61.79%	57.00%	58.84%	52.96%			
Land	0.00%	0.00%	0.00%	0.00%	0.00%			
Back	99.96%	99.82%	99.58%	99.44%	99.31%			

TABLE 2: Detection Rate and Fals Positive Rates Achieving by the Proposed System on Original Data

	Threshold						
	1σ	1.5 σ	2σ	2.5 σ	3σ		
FPR	1.26%	0.97%	0.77%	0.65%	0.53%		
DR	95.11%	89.44%	88.11%	87.51%	86.98%		
Accuracy	95.20%	89.67%	88.38%	87.79%	87.28%		

REFERENCES

- V. Paxson, "Bro: A System for Detecting Network Intruders in Realtime," *Computer Networks*, vol. 31, pp. 2435-2463, 1999
- [2] P. Garca-Teodoro, J. Daz-Verdejo, G. Maci-Fernndez, and E. Vzquez, "Anomaly-based Network Intrusion Detection: Techniques, Systems and Challenges," *Computers & Security*, vol. 28, pp. 18-28, 2009.
- [3] D. E. Denning, "An Intrusion-detection Model," IEEE Transactions on Software Engineering, pp. 222-232, 1987.
- [4] K. Lee, J. Kim, K. H. Kwon, Y. Han, and S. Kim, "DDoS attack detection method using cluster analysis," Expert Systems with Applications, vol. 34, no. 3, pp. 1659-1665, 2008.
- [5] A. Tajbakhsh, M. Rahmati, and A. Mirzaei, "Intrusion detection using fuzzy association rules," Applied Soft Computing, vol. 9, no. 2, pp. 462-469, 2009.
- [6] J. Yu, H. Lee, M.-S. Kim, and D. Park, "Traffic flooding attack detection with SNMP MIB

using SVM," Computer Communications, vol. 31, no. 17, pp. 4212-4219, 2008.

- [7] W. Hu, W. Hu, and S. Maybank, "AdaBoost-Based Algorithm for Network Intrusion Detection," Trans. Sys. Man Cyber. Part B, vol. 38, no. 2, pp. 577-583, 2008.
- [8] C. Yu, H. Kai, and K. Wei-Shinn, "Collaborative Detection of DDoS Attacks over Multiple Network Domains," Parallel and Distributed Systems, IEEE Transactions on, vol. 18, pp. 1649-1662, 2007.
- [9] G. Thatte, U. Mitra, and J. Heidemann, "Parametric Methods for Anomaly Detection in Aggregate Traffic," Networking, IEEE/ACM Transactions on, vol. 19, no. 2, pp. 512-525, 2011.
- [10] S. T. Sarasamma, Q. A. Zhu, and J. Huff, "Hierarchical Kohonenen Net for Anomaly Detection in Network Security," Systems, Man, and Cybernetics, Part B: Cybernetics, IEEE Transactions on, vol. 35, pp. 302-312, 2005.