International journal of Engineering Research-Online A Peer Reviewed International Journal

Vol.2., Issue.4, 2014

Articles available online http://www.ijoer.in

RESEARCH ARTICLE



ISSN: 2321-7758

PERFORMANCE EVALUATION OF TERNARY BLENDED HYBRID FIBER REINFORCED **CONCRETE**

YATHEESHKUMAR K¹, Dr. K.B PRAKASH²

¹P.G. Student, Civil Engineering Department, Government Engineering College, Haveri, Karnataka,

India

²Principal, Government Engineering College, Haveri, Karnataka, India

Article Received: 05/07/2014

Article Revised on: 14/07/2014

Article Accepted on:16/07/2014



YATHEESH KUMAR K



Dr. K.B Prakash

ABSTRACT

polypropylene fibers.

Over the past several decades, extensive research work is in progress throughout the globe in concrete technology in finding alternative materials which can partially or fully replace ordinary Portland cement (OPC) and which can also meet the requirements of strength and durability aspects. Amongst the many alternative materials tried as partial cement replacement materials, the strength, workability and durability performance of industrial by products like flyash, blast furnace slag, silica fume, metakaolin, rice husk ash, etc., now termed as complimentary cementitious materials (CCM) are quite promising. Subsequently, these have led to the development of binary, ternary and tertiary blended concretes depending on the number of CCM and their combinations used as partial cement replacement materials.

In the present experimental investigation workability characteristics of fresh concrete as measured from slump test, compaction factor, Vee-Bee degree and flow table test are determined. And strength parameters such as compressive strength, tensile strength, flexural strength, shear strength and impact strength of hybrid fiber reinforced concrete with different ternary blends are found. Also near surface characteristics such as water absorption and sorptivity are determined. Key words: Ternary blended concrete, hybrid fibers, fly ash, silica fume, matakaolin, ground granulated blast furnace slag (GGBFS), steel fibers,

©KY Publications

INTRODUCTION

Extensive research work for decades also is in progress throughout the globe in concrete technology in finding alternative materials which can partially or fully replace ordinary Portland cement (OPC) and which can also meet the requirements of strength and durability aspects. Amongst the many alternative materials tried as partial cement replacement materials, the strength, workability and durability performance of industrial by products like flyash, blast furnace slag, silica fume, metakaolin, rice husk ash, etc., now termed as complimentary cementitious materials (CCM) are quite promising. Subsequently, these have led to the development of binary, ternary and tertiary blended concretes depending on the number of CCM and their

combinations used as partial cement replacement materials. The use of appropriately proportioned ternary blends allows the effect of one SCM to compensate for the inherent shortening of another.

Supplementary cementitious materials (SCMs) such as fly ash (FA) and slag are being increasingly used in cement and concrete due to environmental, economical, and concrete quality-related concerns. Concrete practice has shown that the performance of concrete containing SCMs, such as workability, entrained air stability, set time, and strength development, significantly varies with the sources or characteristics of the cementitious materials, SCM replacement levels, and weather conditions. Concrete containing SCMs often display slow hydration that is accompanied by slow setting and low early age strength. This effect is more pronounced as the level of SCM replacement is increased and when concrete is cured at a low temperature. **OBJECTIVE**

The main objective of this experimental investigation is to study the performance evaluation of ternary blended hybrid fiber reinforced concrete. For the study, ternary blends such as(FA+SF), (FA+GGBFS) and (FA+MK) are chosen, in which 30% of cement is replaced by ternary blends in different proportions such as (30+0), (25+5),(20+10), (15+15), (10+20), (5+25) and (0+30). The workability characteristics are studied through slump, compaction factor, percentage flow and Vee Bee degree. The strength characteristics such as compressive strength, tensile strength, flexural strength and impact strength are studied. Along with this the near surface characteristics such as water absorption and sorptivity are studied. The work is carried out on fibre hybridization of (SF+PPF) on M30 grade of concrete.

MATERIAL USED

In this experimental study, Cement, sand, coarse aggregate, water, steel fibers and polypropylene fibers, flyash, silica fume, GGBFS and metakaolin are used.

Cement Coarse aggregates	 Ordinary Portland cement of 53 grade was used in this experiment conforming to I.S12269:1987 Locally available, maximum size 20 mm, specific gravity 2.60
Sand	: Locally available sand zone I with specific gravity 2.60, water absorption 1% conforming to I.S. – 383-1970.
Water	: Potable water was used for the experiment.
Chemical admixture	: Superplasticizer
Flyash	: Low calcium, class F dry fly ash from the silos of Raichur thermal power plant conforming to IS: 3812 (Part 1) – 2003 was used.
Silica fume	: It is supplied by Sai Durga Enterprises, Mariyappana playa , Rajajinagar, Bangalore.
Metakaolin	: It is supplied by Twenty Microns company Vadodhara. Metakaolin is obtained from the calcinations of kaolinitic clays at temperatures in the range of 700 - 800 ⁰ C.
GGBFS	: Low calcium, ground granulated blast furnace slag from the ACC cement plant, Kudithini, Hospet. Confirming to IS: 3812 (Part 1) – 2003 was used.
Steel fibers	: Crimped (L=35mm, thickness=1mm)
Polypropylene fibers	: 12mm lengths were used.

EXPEIMENTAL RESULTS

WORKABILITY TEST RESULTS

Following tables give the slump test, compaction factor test, Vee-Bee test and flow table test results for different combination of ternary blended hybrid fiber reinforced concrete. The variations in the workability are depicted in the form of graphs.

Percentage replacement of	Slump values in mm for cement replacement by				
cement by pozzolonas	(FA+SF)	(FA+MK)	(FA+GGBFS)		
(30%+0%) Ref. mix	63	63	63		
(25%+5%)	65	68	65.7		
(20%+10%)	67	71	69		
(15%+15%)	70	73.5	72.3		
(10%+20%)	73	75	74		
(5%+25%)	74	76.3	71		
(0%+30%)	72	77.5	69.4		

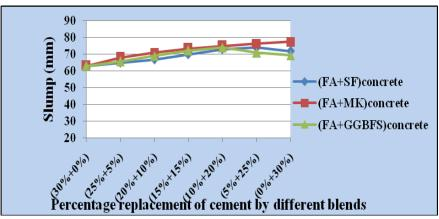


Fig. 1 Variation of slump

Table 2 Compaction factor test results for different percentage replacement of cement by various blends of pozzolonas

Percentage replacement of	Compactio	on factor for cement re	placement by
cement by pozzolonas	(FA+SF)	(FA+MK)	(FA+GGBFS)
(30%+0%)Ref. mix	0.923	0.923	0.923
(25%+5%)	0.942	0.955	0.949
(20%+10%)	0.958	0.963	0.956
(15%+15%)	0.962	0.971	0.971
(10%+20%)	0.974	0.983	0.981
(5%+25%)	0.981	0.996	0.973

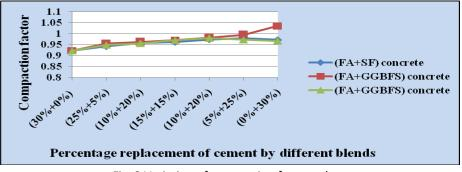


Fig. 2 Variation of compaction factor values

Table 3 Vee Bee consistometer test results for different percentage replacement of cement by various blends of pozzolonas

Percentage replacement of	Vee Bee degree for cement replacement by				
cement by pozzolonas	(FA+SF)	(FA+MK)	(FA+GGBFS)		
(30%+0%) Ref. mix	110	110	110		
(25%+5%)	101	104	102		
(20%+10%)	98	99	98		
(15%+15%)	85	87	87		
(10%+20%)	79	81	80		
(5%+25%)	74	74	85		
(0%+30%)	81	69	92		

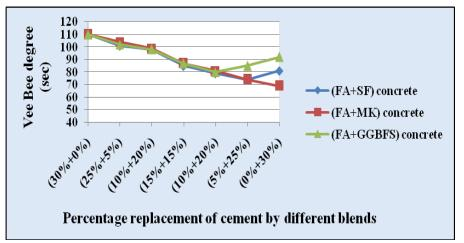


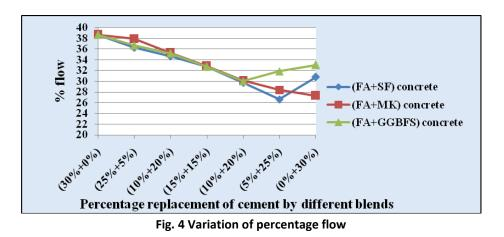
Fig. 3 Variation of Vee Bee degree

Table 4 Flow table test results for different percentage replacement of cement by various blends of pozzolonas

	pozzololius	-	
Percentage replacement of	Flow table t	est results for cement re	eplacement by
cement by pozzolonas	(FA+SF)	(FA+MK)	(FA+GGBFS)
(30%+0%) Ref. mix	38.64	38.64	38.64
(25%+5%)	36.25	37.87	36.67
(20%+10%)	34.67	35.30	35.18
(15%+15%)	32.67	32.85	32.70
(10%+20%)	29.70	30.09	30.02
(5%+25%)	26.65	28.37	31.85
(0%+30%)	30.8	37.28	33.03

International journal of Engineering Research-Online A Peer Reviewed International Journal

Articles available online http://www.ijoer.in



NEAR SURFACE CHARACTERISTIC TEST RESULTS

Following tables give the water absorption test results and sorptivity test results for different combination of ternary blended hybrid fiber reinforced concrete. The variations in water absorption and sorptivity values are depicted in the form of graphs.

*Table 5 Water absorption test results						
Percentage replacement of	Percentage w	ater absorption test replacement by	esults for cement			
cement by pozzolonas	(FA+SF)	(FA+MK)	(FA+GGBFS)			
(30%+0%)Ref. mix	0.94	0.94	0.94			
(25%+5%)	0.87	0.90	0.88			
(20%+10%)	0.81	0.82	0.84			
(15%+15%)	0.76	0.79	0.75			
(10%+20%)	0.69	0.75	0.69			
(5%+25%)	0.61	0.71	0.76			
(0%+30%)	0.79	0.64	0.87			

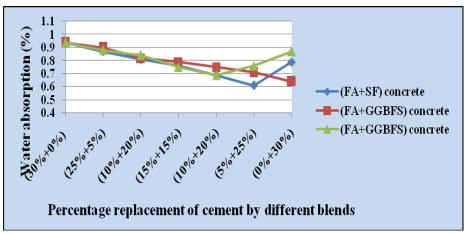


Fig. 5 Variation of water absorption values

International journal of Engineering Research-Online A Peer Reviewed International Journal

Articles available online http://www.ijoer.in

Table 6 Sorptivity test results						
Percentage replacement of	Sorptivity values for cement replacement by (mm/min ^{0.5})					
cement by pozzolonas	(FA+SF)	(FA+MK)	(FA+GGBFS)			
(30%+0%) Ref. mix	5.1	5.1	5.1			
(25%+5%) (20%+10%)	4.8	5.02	5.03			
	4.6	4.9	4.98			
(15%+15%)	4.5	4.8	4.85			
(10%+20%)	4.3	4.74	4.83			
(5%+25%)	4.25	4.67	5.2			
(0%+30%)	4.35	4.5	5.65			

Table 6 Sorptivity test results

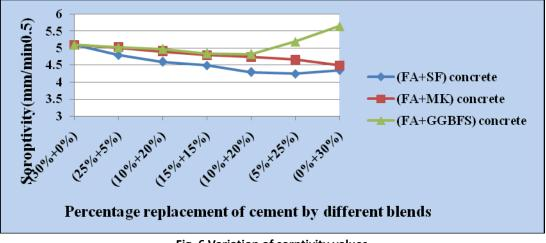


Fig. 6 Variation of sorptivity values

STRENGTH TEST RESULTS

Following tables give the overall results of compressive strength, tensile strength, flexural strength, shear strength and impact strength of ternary blended fiber reinforced concrete. Also it gives the percentage increase or decrease of strength with respect to reference mix. The variation of strength is depicted in the form of graph.

International journal of Engineering Research-Online

A Peer Reviewed International Journal Articles available online http://www.ijoer.in

	Table 7 Overall results of compressive strength						
Percentage	Compressiv e strength of concrete	Percentage increase or decrease of	Compressiv e strength of concrete	Percentage increase or decrease of	Compressive strength of	Percentage increase or decrease of	
replacement of cement by pozzolona	by replacing cement by (FA+SF) (MPa)	compressive strength with respect to reference mix	by replacing cement by (FA+MK) (MPa)	compressive strength with respect to reference mix	concrete by replacing cement by (FA+GGBFS) (MPa)	compressive strength with respect to reference mix	
(30% + 0%) Ref. mix	31.11	-	31.11	-	31.11	-	
(25 % + 5%)	32.44	+4	34.04	+9	32.44	+4	
(20 % + 10%)	32.88	+6	35.40	+13	33.34	+7	
(15 % + 15%)	34.51	+11	37.18	+19	35.10	+12	
(10% + 20%)	35.40	+14	38.22	+22	36.73	+18	
(5% + 25%)	36.44	+17	39.70	+27	36.14	+16	
(0%+30%)	34.66	+11	40.73	+30	35.25	+13	

-----...

Table 8 Overall results of tensile strength

	Tensile	Percentage	Tensile	Percentage		Percentage
	strength of	increase or	strength of	increase or	Tensile	increase or
Percentage	concrete	decrease of	•	decrease of	strength of	decrease of
replacement of	by	tensile	concrete by	tensile	concrete by	tensile
cement by	replacing	strength with	replacing	strength with	replacing	strength
pozzolona	cement by	respect to	cement by	respect to	cement by	with respect
	(FA+SF)	reference	(FA+MK)	reference	(FA+GGBFS)	to reference
	(MPa)	mix	(MPa)	mix	(MPa)	mix
(30% + 0%)	1.05		1.65		1.05	
Ref. mix	1.65	-	1.65	-	1.65	-
(25 % + 5%)	1.74	+6	1.83	+10	1.79	+8
(20 % + 10%)	1.83	+10	1.93	+16	1.88	+13
(15 % + 15%)	1.93	+16	2.16	+30	2.07	+25
(10% + 20%)	2.02	+22	2.21	+33	2.16	+30
(5% + 25%)	2.16	+30	2.31	+40	2.02	+22
(0%+30%)	2.02	+22	2.40	+45	1.93	+16

International journal of Engineering Research-Online A Peer Reviewed International Journal

Articles available online <u>http://www.ijoer.in</u>

	Table 9 Overall results of flexural strength							
Percentage replacement of	Flexural strength of concrete by replacing	Percentage increase or decrease of flexural	Flexural strength of concrete by replacing	Percentage increase or decrease of flexural	Flexural strength of concrete by	Percentage increase or decrease of flexural		
cement by pozzolona	cement by (FA+SF) (MPa)	strength with respect to reference mix	cement by (FA+MK) (MPa)	strength with respect to reference mix	replacing cement by (FA+GGBFS) (MPa)	strength with respect to reference mix		
(30% + 0%) Ref. mix	2.77	-	2.77	-	2.77	-		
(25 % + 5%)	2.89	+4	2.92	+5	2.90	+4		
(20 % + 10%)	2.97	+7	3.02	+9	2.98	+7		
(15 % + 15%)	3.04	+9	3.09	+11	3.04	+9		
(10% + 20%)	3.08	+11	3.14	+13	3.08	+11		
(5% + 25%)	3.17	+14	3.16	+14	3.05	+10		
(0%+30%)	3.05	+8	3.37	+21	2.97	+7		

Table 10 Overall results of shear strength

Percentage replacement of cement by pozzolona	Shear strength of concrete by replacing cement by (FA+SF) (MPa)	Percentage increase or decrease of shear strength with respect to reference mix	Shear strength of concrete by replacing cement by (FA+MK) (MPa)	Percentage increase or decrease of shear strength with respect to reference mix	Shear strength of concrete by replacing cement by (FA+GGBFS) (MPa)	Percentage increase or decrease of shear strength with respect to reference mix
(30% + 0%) Ref. mix	5.17	0	5.17	-	5.17	-
(25 % + 5%)	5.36	+3	5.92	+14	5.73	+10
(20 % + 10%)	5.92	+14	6.47	+25	6.47	+25
(15 % + 15%)	6.84	+32	7.34	+41	6.84	+32
(10% + 20%)	7.39	+42	7.55	+46	7.58	+46
(5% + 25%)	8.5	+64	8.50	+64	7.19	+39
(0%+30%)	7.25	+40	8.69	+68	5.55	+7

International journal of Engineering Research-Online A Peer Reviewed International Journal

Articles available online <u>http://www.ijoer.in</u>

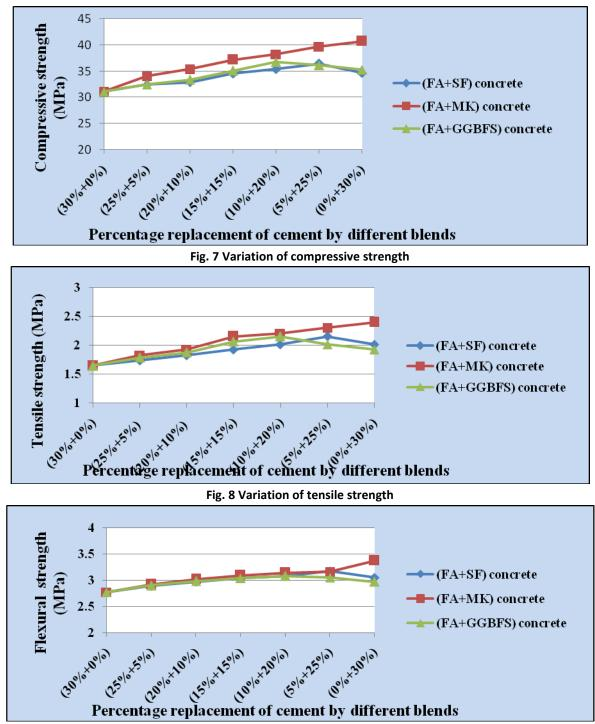
Table 11 Overall results of impact strength for initial crack										
Percentage replacement of cement by pozzolona	Impact strength of concrete by replacing cement by (FA+SF) (N-m)	Percentage increase or decrease of impact strength with respect to reference mix	Impact strength of concrete by replacing cement by (FA+MK) (N-m)	Percentage increase or decrease of impact strength with respect to reference mix	Impact strength of concrete by replacing cement by (FA+GGBFS) (N-m)	Percentage increase or decrease of impact strength with respect to reference mix				
(30% + 0%) Ref. mix	610.09	-	610.09	-	610.09	-				
(25 % + 5%)	870.38	+42	918.56	+50	904.8	+48				
(20 % + 10%)	1000.83	+63	1055.66	+73	1021.39	+64				
(15 % + 15%)	1035.10	+69	1062.53	+74	1110.49	+76				
(10% + 20%)	1055.67	+73	1117.36	+83	1110.49	+80				
(5% + 25%)	1110.52	+65	1192.76	+95	1041.96	+64				
(0%+30%)	959.69	+57	1227.04	+101	877.42	+42				

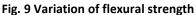
Table 11 Overall results of impact strength for initial crack

Table 12 Overall results of impact strength for final failure

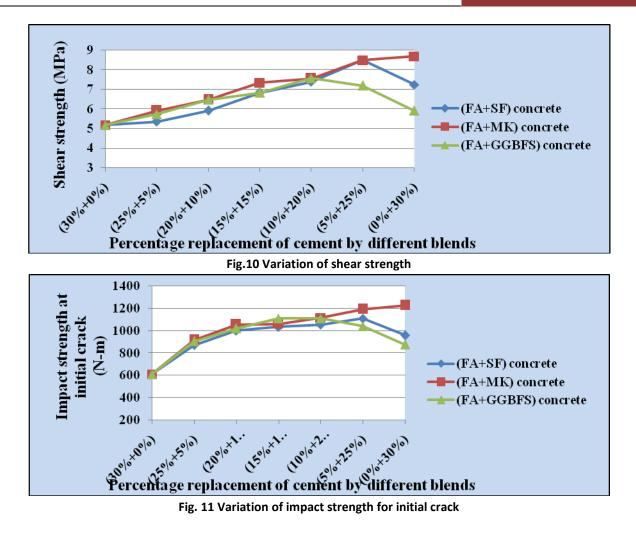
Percentage replacement of cement by pozzolona	Impact strength of concrete by replacing cement by (FA+SF) (N-m)	Percentage increase or decrease of impact strength with respect to reference mix	Impact strength of concrete by replacing cement by (FA+MK) (N-m)	Percentage increase or decrease of impact strength with respect to reference mix	Impact strength of concrete by replacing cement by (FA+GGBFS) (N-m)	Percentag e increase or decrease of impact strength with respect to reference mix
(30% + 0%) Ref. mix	651.22	-	651.22	-	651.22	-
(25 % + 5%)	925.42	+42	973.41	+49	966.58	+48
(20 % + 10%)	1048.83	+61	1103.65	+69	1069.32	+64
(15 % + 15%)	1089.94	+67	1117.36	+71	1151.30	+76
(10% + 20%)	1096.67	+68	1165.32	+78	1172.20	+80
(5% + 25%)	1158.49	+77	1240.75	+90	1069.37	+64
(0%+30%)	993.97	+52	1275.02	+95	925.42	+42







Articles available online http://www.ijoer.in



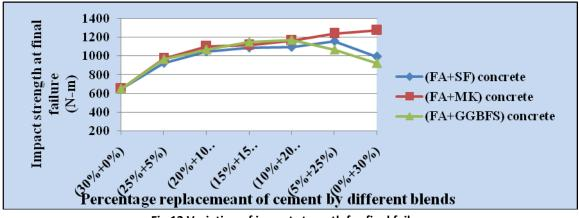


Fig.12 Variation of impact strength for final failure

CONCLUSIONS

The following conclusions may be drawn based on the observation made in the performance evaluation of ternary blended hybrid fiber reinforced concrete.

> The workability of ternary blended hybrid fiber reinforced concrete is high for (FA+SF) at a cement replacement level of (5%+25%). Similarly workability of ternary blended hybrid fiber reinforced concrete is high for (FA+MK) and (FA+GGBFS) at a cement replacement level of (0%+30%) and (10%+20%) respectively.

- The water absorption and sorptivity values of ternary blended hybrid fiber reinforced concrete is high for (FA+SF) at a cement replacement level of (5%+25%). Similarly water absorption and sorptivity values of ternary blended hybrid fiber reinforced concrete is low for (FA+MK) and (FA+GGBFS) at a cement replacement level of (0%+30%) and (10%+20%) respectively.
- The compressive strength of ternary blended hybrid fiber reinforced concrete is high for (FA+SF) at a cement replacement level of (5%+25%). Similarly compressive strength of ternary blended hybrid fiber reinforced concrete is high for (FA+MK) and (FA+GGBFS) at a cement replacement level of (0%+30%) and (10%+20%) respectively.
- The tensile strength of ternary blended hybrid fiber reinforced concrete is high for (FA+SF) at a cement replacement level of (5%+25%). Similarly tensile strength of ternary blended hybrid fiber reinforced concrete is higher for (FA+MK) and (FA+GGBFS) at a cement replacement level of (0%+30%) and (10%+20%) respectively.
- The flexural strength of ternary blended hybrid fiber reinforced concrete is high for (FA+SF) at a cement replacement level of (5%+25%). Similarly flexural strength of ternary blended hybrid fiber reinforced concrete is higher for (FA+MK) and (FA+GGBFS) at a cement replacement level of (0%+30%) and (10%+20%) respectively.
- The shear strength of ternary blended hybrid fiber reinforced concrete is high for (FA+SF) at a cement replacement level of (5%+25%). Similarly shear strength of ternary blended hybrid fiber reinforced concrete is higher for (FA+MK) and (FA+GGBFS) at a cement replacement level of (0%+30%) and (10%+20%) respectively.
- The impact strength of ternary blended hybrid fiber reinforced concrete is high for (FA+SF) at a cement replacement level of (5%+25%). Similarly impact strength of ternary blended hybrid fiber reinforced concrete is higher for (FA+MK) and (FA+GGBFS) at a cement replacement level of (0%+30%) and (10%+20%) respectively.

ACKNOWLEDGEMENT

The authors would like to thank Dr. Jagadish G. Kori, Head of the Civil Engineering Department, teaching and non-teaching staff of Government Engineering College, Devagiri, Haveri for giving all the encouragement needed which kept the enthusiasm alive. The authors would also like to acknowledge the facilities provided by Government Engineering College, Devagiri, Haveri for the project.

REFERENCES

- [1]. Bun Kim Ngun, Hasmaliza Mohamad, Etsuosakai and Zainal Arifin Ahmad "Effect of rice husk ash and silica fume in ternary system on the properties of blended cement paste and concrete" Journal Of Ceramic Processing Research. Vol. 11, No. 3, Pp. 311~315 (2010).
- [2]. Folagbade, Samuel Olufemi, "Sorptivity of cement combination concretes containing portland cement, fly ash and metakaolin "International Journal of Engineering Research and Applications (IJERA) ISSN: 2248-9622 Vol. 2, Issue 5, September- October 2012, pp.1953-1959.
- [3]. Hariharan A R , Santhi A S , Mohan Ganesh G "Effect of ternary cementitious system on compressive strength and resistance to chloride ion penetration" International Journal of Civil and Structural Engineering Volume 1, no 4, 2011.
- [4]. Jayeshkumar Pitroda, F S Umrigar. "Evaluation of sorptivity and water absorption of concrete with partial replacement of cement by thermal industry waste (Fly Ash)", International Journal of Engineering and Innovative Technology (IJEIT) Volume 2, Issue 7, January 2013.
- [5]. Mullick A. K(2005) "Use of flyash in structural concrete: part II- How much?" The Indian Concrete Journal (June 2005), vol 82, pp.10-14.

- [6]. Prakash K B, Deepa A Sinha, Verma A K "Development of ternary blends for high performance concrete" National Conference on Recent Trends in Engineering & Technology. 13-14 May 2011 B.V.M. Engineering College, V.V.Nagar, Gujarat, India.
- [7]. Prakash K B, Deepa A Sinha, Verma A K "The need of ternary blended concrete", Research Paper -Volume: 2 | Issue: 2 | November 2012 | ISSN - 2249-555X.
- [8]. Patil S.L., Kale J.N., Suman S. "Fly ash concrete a technical analysis for compressive strength" International Journal of Advanced Engineering Research and Studies vol.2 (2007) pp128-129.
- [9]. Prakash K B, Deepa A Sinha, Verma A K "Sorptivity and water absorption of steel fibers reinforced ternary blended concrete", Research Paper - Volume : 1 | Issue : 5 | Oct 2012 • ISSN No 2277 – 8160.
- [10]. Rashid Hameed, Anaclet Turatsinze, Frédéric Duprat and Alain Sellier, "Study on the flexural properties of metallic-hybrid-fibrereinforced concrete" Maejo International Journal of Science and Technology Int. J. Sci. Technol. 2010, 4(02), 169-184.
- [11]. Prakash K B and Prahallada M C, "Characteristics of hybrid fibre reinforced concrete (HFRC)-An experimental study", Journal of Civil, Structural, Environmental, Water resources and Infrastructure Engineering Research (JCSEWIER) Vol.2, Issue 2 June 2012 9-15 © TJPRC Pvt. Ltd.,
- [12]. IS: 10262 2009, "Concrete mix proportioning Guidelines" (First revision), Bureau of Indian Standards, Manak Bhavan, 9 Bahadur Shah Zafar Marg, New Delhi, July 2009.
- [13]. IS: 456 2000, "Plain and reinforced concrete Code of practice" (Fourth revision), Bureau of Indian Standards, Manak Bhavan, 9 Bahadur Shah Zafar Marg, New Delhi, October 2000.
- [14]. IS: 8112 1989, "43 Grade ordinary Portland cement—Specifications" (First revision), Bureau of Indian Standards, Manak Bhavan, 9 Bahadur Shah Zafar Marg, New Delhi, May 1990.
- [15]. IS: 383 1970, "Specifications for coarse and fine Aggregate from natural sources for concrete" (Second revision), Bureau of Indian Standards, Manak Bhavan, 9 Bahadur Shah Zafar Marg, New Delhi, April 1971.
- [16]. Neville A. M., "Properties of Concrete", fourth and final edition, eleventh impression, Dorling Kindersley (India) Pvt. Ltd, licensees of Pearson Education, 11 Community Center, Panchsheel Park, New Delhi – 110 017, ISBN: 978–81–7758–587–2, 2012,
- [17]. Santhakumar A. R. "Concrete Technology", seventh impression, Oxford University press, YMCA Library building, Jai Singh Road, New Delhi – 110 001, ISBN–13: 978–0–19–567153–7, 2011.
- [18]. Shetty M. S., "Concrete Technology, Theory and practice" sixth (multicolour illustrative) edition, S. Chand & Company Ltd. (An ISO 9001:2000 Company), Ram Nagar, New Delhi – 110 055, ISBN: 81– 219–0003–4, reprint 2009.